COMPANY RESEARCH AND ANALYSIS REPORT

FJ Next Holdings Co., Ltd.

8935

Tokyo Stock Exchange Prime Market

4-Sept.-2023

FISCO Ltd. Analyst

Ikuo Shibata





4-Sept.-2023 https://www.fjnext-hd.co.jp/en/

Index

1. Company profile 2. Summary of the FY3/23 results 3. FY3/24 forecasts 4. Growth strategy Company profile 1. Business overview 2. History Characteristics of the Company 1. Growth model 2. An overview of asset management-type condominiums and their future development potential 3. The Company's features (competitive advantages) Industry environment 1. Sales environment 2. The purchase and development environment 3. Competitive environment Results trends 1. Trends in past results 2. Summary of the FY3/23 results 3. FY3/24 forecasts Main topics Growth strategy Initiatives for CSR and information security	Summary———————————————————————————————————	(
3. FY3/24 forecasts	1. Company profile·····	
Company profile 1. Business overview 2. History Characteristics of the Company 1. Growth model 2. An overview of asset management-type condominiums and their future development potential 3. The Company's features (competitive advantages) Industry environment 1. Sales environment 2. The purchase and development environment 3. Competitive environment Results trends 1. Trends in past results 2. Summary of the FY3/23 results 3. FY3/24 forecasts Main topics Growth strategy Growth strategy	2. Summary of the FY3/23 results	
Company profile 1. Business overview 2. History Characteristics of the Company 1. Growth model 2. An overview of asset management-type condominiums and their future development potential 3. The Company's features (competitive advantages) Industry environment 1. Sales environment 2. The purchase and development environment 3. Competitive environment Results trends 1. Trends in past results 2. Summary of the FY3/23 results 3. FY3/24 forecasts Main topics Growth strategy	3. FY3/24 forecasts	(
1. Business overview 2. History Characteristics of the Company 1. Growth model 2. An overview of asset management-type condominiums and their future development potential 3. The Company's features (competitive advantages) Industry environment 1. Sales environment 2. The purchase and development environment 3. Competitive environment Results trends 1. Trends in past results 2. Summary of the FY3/23 results 3. FY3/24 forecasts Main topics Growth strategy Growth strategy	4. Growth strategy	
Characteristics of the Company 1. Growth model 2. An overview of asset management-type condominiums and their future development potential 3. The Company's features (competitive advantages) Industry environment 1. Sales environment 2. The purchase and development environment 3. Competitive environment Results trends 1. Trends in past results 2. Summary of the FY3/23 results 3. FY3/24 forecasts Main topics Growth strategy	Company profile	
Characteristics of the Company 1. Growth model 2. An overview of asset management-type condominiums and their future development potential 3. The Company's features (competitive advantages) Industry environment 1. Sales environment 2. The purchase and development environment 3. Competitive environment Results trends 1. Trends in past results 2. Summary of the FY3/23 results 3. FY3/24 forecasts Main topics Growth strategy	1. Business overview ·····	
1. Growth model 2. An overview of asset management-type condominiums and their future development potential 3. The Company's features (competitive advantages) Industry environment 1. Sales environment 2. The purchase and development environment 3. Competitive environment Results trends 1. Trends in past results 2. Summary of the FY3/23 results 3. FY3/24 forecasts Main topics Growth strategy	2. History ····	
2. An overview of asset management-type condominiums and their future development potential	Characteristics of the Company	
3. The Company's features (competitive advantages) Industry environment 1. Sales environment 2. The purchase and development environment 3. Competitive environment Results trends 1. Trends in past results 2. Summary of the FY3/23 results 3. FY3/24 forecasts Main topics Growth strategy	1. Growth model ·····	(
Industry environment 1. Sales environment 2. The purchase and development environment 3. Competitive environment Results trends 1. Trends in past results 2. Summary of the FY3/23 results 3. FY3/24 forecasts Main topics Growth strategy	2. An overview of asset management-type condominiums and their future development potential	(
1. Sales environment 2. The purchase and development environment 3. Competitive environment **Results trends** 1. Trends in past results 2. Summary of the FY3/23 results 3. FY3/24 forecasts **Main topics** Growth strategy**	3. The Company's features (competitive advantages)	
2. The purchase and development environment 3. Competitive environment Presults trends 1. Trends in past results 2. Summary of the FY3/23 results 3. FY3/24 forecasts Main topics Growth strategy	Industry environment	
3. Competitive environment Results trends 1. Trends in past results 2. Summary of the FY3/23 results 3. FY3/24 forecasts Main topics Growth strategy	1. Sales environment	
1. Trends in past results 2. Summary of the FY3/23 results 3. FY3/24 forecasts Main topics Growth strategy	2. The purchase and development environment ·····	
1. Trends in past results 2. Summary of the FY3/23 results 3. FY3/24 forecasts Main topics Growth strategy	3. Competitive environment	
2. Summary of the FY3/23 results 3. FY3/24 forecasts Main topics Growth strategy	Results trends—	
3. FY3/24 forecasts Main topics Growth strategy	1. Trends in past results	
■Main topics Growth strategy	2. Summary of the FY3/23 results·····	
■Growth strategy————	3. FY3/24 forecasts	
	■Main topics————————————————————————————————————	
■Initiatives for CSR and information security——————	■Growth strategy	
	■Initiatives for CSR and information security	
Shareholder returns and share price valuation.	Sharahaldar raturna and abara price valuation	



4-Sept.-2023 https://www.finext-hd.co.jp/en/

Summary

In FY3/23, revenue increased and profit declined but profit still exceeded forecasts. Asset management-type condominiums, including pre-owned condominiums, performed well. Revenue is expected to continue to increase in FY3/24

1. Company profile

FJ Next Holdings Co., Ltd. <8935> (hereafter, also "the Company") conducts its mainstay business of the development and sales of the Gala Condominium series, which are asset management-type condominiums located mainly in the center of Tokyo, and the Gala Residence series, which are condominiums for families. It also conducts a real estate management business, primarily for the properties that it has sold. It secures high occupancy rates through planning and development that are based on the residents' perspectives, such as for design features, safety, and comfort. In this way, it has increased the value of the Gala brand and boasts the leading sales performance in the Tokyo metropolitan area. The Company's results have been steadily expanding because demand is strong from individuals who feel concerned about the amount of future pension income, and also who are facing new problems, such as planning a response to inheritance tax. The Company's results temporarily worsened in FY3/21 under the impact of the COVID-19 pandemic, but they recovered significantly in FY3/22. This is evidence that demand for asset management-type condominiums remains unchanged and that the Company is still in a growth process.

2. Summary of the FY3/23 results

In the FY3/23 results, net sales increased 3.0% year on year (YoY) to ¥84,688mn and operating income decreased 9.3% to ¥8,250mn, so revenue increased and profit declined, but profit still exceeded forecasts. The number of condominium units sold in the Company's mainstay real estate development business increased to 2,561 units (up 105 units YoY), which, including pre-owned condominiums, was a record-high level. The real estate management business also steadily expanded as the Company increased its number of managed rental units, and the Japanese inn business returned to the black for the first time in four years, with both room occupancy rates and room rates exceeding the previous year. The overall decline in profit was primarily due to a lower gross margin caused by preowned condominium sales accounting for a higher share of sales in the real estate development business, but this was in line with expectations. Sales overall were strong and the Company worked to reduce costs, so profit came in above forecasts. In terms of its activities, the Company continued to actively make purchases while emphasizing profitability and worked to develop new sales channels through a business alliance with Sonamira Co., Ltd., a new company in the Prudential Group.

3. FY3/24 forecasts

For the FY3/24 results, the Company is forecasting net sales to increase 9.8% YoY to ¥93,000mn and operating income to decrease 9.1% to ¥7,500mn, so higher revenue and lower profit are expected to continue. The number of condominium units sold in the real estate development business is expected to be 2,500 units, the same level as the previous year, and an increase in the number of family-type condominium units sold is expected to help boost revenue. In the construction business, the number of completed projects is projected to increase. The overall decline in profit is from an expected increase in raw material prices in all segments and a higher sales ratio for pre-owned condominiums in the real estate business.



4-Sept.-2023

https://www.fjnext-hd.co.jp/en/

Summary

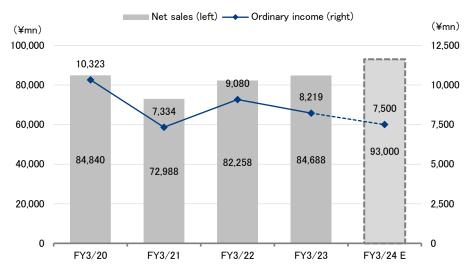
4. Growth strategy

The Company's policy is to realize sustainable growth by playing a socially significant role through its asset management-type condominium business, including by providing high-quality housing in the city center areas into which the population is regressing, and providing opportunities for long-term asset management, mainly for general office workers. The COVID-19 pandemic is on the decline, but the economic outlook remains uncertain due to various changes in external conditions. Even with this uncertainty, real estate for rent has been stable as a whole, which has confirmed that demand for asset management-type condominiums is firmly rooted. We believe it will be important for the Company to continue with activities that link its own growth to the development of the market as a whole through conducting sales with an eye to the future, such as utilizing content marketing (a membership base of around 280,000 people), crowdfunding efforts and developing new sales channels through business alliances like the one with Sonamira.

Key Points

- In FY3/23, revenue increased and profit fell, but profit still exceeded forecasts
- Condominium sales were strong, including pre-owned condominiums, a strategic area, against the backdrop of firmly rooted demand for asset management-type condominiums
- For FY3/24, revenue is expected to continue to grow, but profit is projected to decrease due to rising raw material prices and a higher sales ratio for pre-owned condominiums
- Going forward, the strategy is to link its own sustainable growth to the development of the market as a whole, as a leading company

Results trends



Source: Prepared by FISCO from the Company's financial results



4-Sept.-2023 https://www.fjnext-hd.co.jp/en/

Company profile

Develops asset management-type condominiums under the Gala brand. Mainstay business is asset management-type condominiums located mainly in the center of Tokyo

1. Business overview

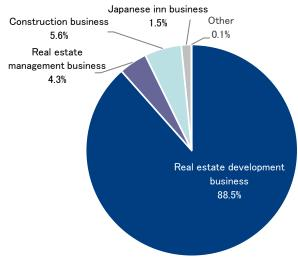
The Company's mainstay business is the development and sales of the Gala Condominium series, which are asset management-type condominiums located mainly in the center of Tokyo, and the Gala Residence series, which are condominiums for families. It also conducts a real estate management business, primarily of the properties that it has sold. It has four business segments: the real estate development business, the real estate management business, the construction business, and the Japanese inn business. The mainstay real estate development business contributes 88.5% of net sales.

Business content by segments

Real estate development business	The Company plans, develops, and conducts sub-lot sales of the studio-type condominium Gala Condominium series, which are mainly for asset management, and the family-type condominium Gala Residence series. It also conducts sub-lot sales, sales, and brokerage business for land and properties in the Izu region. It is actively working to expand purchases and sales of pre-owned condominiums. Mainly conducted by the Company's consolidated subsidiary FJ Next Co., Ltd.
Real estate management business	The rental building management business for the Company's sub-lot condominiums is primarily handled by consolidated subsidiary FJ COMMUNITY CO., LTD. Resort management operations in the Izu area in Shizuoka prefecture are handled by Ito-Ippeki Management Services Co., Ltd., a consolidated subsidiary (second-tier subsidiary) of the Company.
Construction business	It mainly conducts the design, construction, inspection, and renovation of condominiums and other buildings. It is conducted by the Company's consolidated subsidiary RESITEC CO., LTD.
Japanese inn business	The Japanese inn business manages the Ito Yukitei and Ito Yukitei Kawana Bettei hot spring ryokans (Japanese inns) in Ito City, Shizuoka Prefecture, the Gyokuhokan hot spring ryokan in Kawazu Town, Kamo District, Shizuoka Prefecture, and the Seiryuso hot spring ryokan in Shimoda City, Shizuoka Prefecture. Operations are conducted by the Company's consolidated subsidiary FJ RESORT MANAGEMENT CO., LTD.

Source: Prepared by FISCO from the Company's materials

Sales ratios by segment (FY3/23)



Source: Prepared by FISCO from the Company's financial results



4-Sept.-2023 https://www.finext-hd.co.ip/en/

Company profile

2. History

Mr. Yukiharu Hida, the Company's current Chairman has said that "We want to support customers' asset management and increase the value of their real estate by creating high-quality living spaces that people will enjoy living in, and by building a comprehensive asset management and management system in order to maintain asset value over the long term," while its management philosophy is "Contributing to the formation of an affluent society through taking on the challenge of creating urban living spaces." Based on these philosophies, the Company was established in July 1980 as Fudo Juhan Co., Ltd.

In 1991, it changed its company name to FJ Next Co., Ltd. In 1994, it launched sales of the Gala Condominium series, which is its own brand, and its results have steadily expanded against the backdrop of growth in demand for rental properties and also the demand for purchases in the Tokyo metropolitan area. In particular, the Company's results have been supported by the improvement in the trust placed in and the awareness of the Gala brand, which prioritizes profitability based on a calculation of a profit-return method.

When the Company was listed on JASDAQ in 2004, its credit and financial strength as a listed company, in addition to its track record of supplying properties up to that time, gave it an advantage in sales and supply development, which accelerated its growth. In 2005, the Company says it ranked first for the first time in the number of investment condominiums supplied in the Tokyo metropolitan area (from research by the Real Estate Economic Institute Co., Ltd.) and since then has consistently maintained a top-level ranking. It was listed on the Second Section of the Tokyo Stock Exchange (TSE) in March 2007, and then upgraded to the First Section in October 2013. On October 1, 2021, with the aim of improving the corporate value of the Group, the Company transitioned to a holding company structure, and changed its corporate name to FJ Next Holdings Co., Ltd. From April 2022, the Company moved to the new TSE Prime Market.

Characteristics of the Company

Leveraging its position in the industry, its strengths are creditworthiness, financial strength, and information volume

1. Growth model

The Company's growth model is comprised of two growth drivers: expanding the asset management-type condominium market itself and maintaining and improving its market share. In other words, to understand its growth potential, it is important to ascertain two aspects: whether the asset management-type condominium market in the Tokyo metropolitan area will develop, and how will the Company be able to demonstrate its competitive advantages considering this development. In addition, a feature of the real estate management business, which is ancillary to the main business, is that it supports profits as a stock business that accumulates income.



4-Sept.-2023 https://www.fjnext-hd.co.jp/en/

Characteristics of the Company

Recently the Company has expanded its handling of pre-owned condominiums. In FY3/23, the Company sold 1,613 pre-owned condominiums. With a company history of over 40 years and many customers gained over this time, the Company believes after-sale follow up services are also important. By quickly identifying customer needs such as restructuring of portfolios, and offering appropriate advice, it sometimes makes purchases from customers. Appropriate management by Group companies after the sub lotting of condominiums developed by the Company maintains their asset value, and purchased condominiums can be immediately sold without implementing special value enhancement measures. The Company's comprehensive capabilities of after-sale follow-up services and management operations that maintain condominium asset value, as well as its strong customer base, have contributed to the expansion of its pre-owned condominiums business, which has become one of the Company's strengths.

The Company has also been active in the development and sale* of family-type condominiums. Its mainstay business is providing asset management-type condominiums on the assumption they will be held for the long term. But business development into fields utilizing the management resources it has cultivated up to the present time (including its financial base and information capabilities) can be expected to improve results while also reducing risk, and thereby have the effect of adding depth to the profit structure (management stability).

*The (cumulative) number of family-type condominiums supplied in the Gala Residence series has steadily increased to 2,465 units (up to FY3/23). Looking to the future also, it is currently progressing new projects including Gala Residence Fuchu-Musashinodai (scheduled to be completed in February 2024) and Gala Residence Funabori Avenue (scheduled to be completed in March 2024).

2. An overview of asset management-type condominiums and their future development potential

In order to judge the future development potential of asset management-type condominiums, it is necessary to understand their mechanism, product characteristics, and social significance.

(1) Mechanism

The objective for asset management-type condominiums is not for the purchaser (the owner) to live in them, but to earn rental income by renting them to a third party. Therefore, the Company stably generates rental income, and thereby builds the trust of the owners, by securing high occupancy rates through the development of condominiums that ascertain the needs of residents, in addition to having good locations.

(2) The aim and merits for the owners

Many owners in recent years have been general office workers, and in most cases, they purchase with the aim of conducting asset management for the future. While securing the funds for the purchase from a home loan, generally, the monthly repayments are within the range of rental income and the owners' plan is to complete the repayments by the time they retire. Therefore, in principle, they can carry out asset management for the future from a long-term perspective without it affecting their daily lives. Also, in addition to the fact that stable rental income plays the role of a private pension in old age, a feature is that they have various other financial benefits, including replacing life insurance with a home loan set with group credit life insurance, responding to inheritance tax measures (reducing the inheritance tax assessment amount) and diversifying investments. In particular, in addition to the prolonged low interest rate policy and concerns about the amount of future pension income, the need for new measures to respond to inheritance tax (such as the increase of taxable income due to the reduction in the basic exemption) has drawn attention to asset management-type condominiums.



4-Sept.-2023 https://www.finext-hd.co.jp/en/

Characteristics of the Company

(3) Social significance

The main customer group for asset management-type condominiums is general office workers, and the business has the social significance of providing opportunities for long-term asset management while offering high-quality rental properties in city center areas into which the population is regressing. In the future also, it is forecast that the trends of an increase in the number of single-person households and the regression of the population to city centers will continue. It considered that the importance of providing infrastructure to support single persons living actively in city centers will increase more and more.

3. The Company's features (competitive advantages)

The Company boasts the highest number of units sold in the Tokyo metropolitan area, and its competitive advantages can be summarized as follows.

(1) Provides high-quality living environments based on a clear product concept

The Company is developing the asset management-type Gala Condominium series and the family-type condominium Gala Residence series as its own brands. It conducts planning and development from the perspective of residents, which has increased the value of the Gala brand, and this is demonstrated by its track record of supplying properties and high occupancy rates up to the present time. In particular, the features of its mainstay, asset management-type Gala Condominium series are entrances with a dignified feeling, external appearances featuring excellent designs, and facilities specifications that emphasize safety and comfort. The construction business divisions within the Group are responsible for construction inspections, which contributes to improving the quality of properties sold. Gala Hills Shinjuku won the National Association of Living Industries'*1 4th Excellent Project Award*2 in 2014, and Gala Precious Kawasaki won the 7th Excellent Project Award in 2017. In addition, based on the expertise that the Company has cultivated for asset management-type condominiums, the features of the family-type condominium Gala Residence series are easy traffic access, a surrounding environment that has comfortable transportation access and is rich in amenities and convenience, and advanced design features with high basic performance.

- *1 This organization has 1,700 companies in Japan in the real estate industry, mainly consisting of mid-sized companies but also including listed companies.
- *2 With the aim to promote quality housing provision and development of living environments, etc., this award is bestowed upon excellent projects, selected from among projects implemented by members of the National Association of Living Industries, that excel in creativity to form good living environments through sociability, product planning, residential performance and design, as well as harmony with the townscape, surrounding environment, etc.



4-Sept.-2023

https://www.fjnext-hd.co.jp/en/

Characteristics of the Company

Gala Precious Kawasaki (a total of 273 units)



Exterior



Front services counter



Entrance hall



Entrance

Source: The Company's press release

On July 3, 2023, it was announced that the Gala Residence series won the top award in the Quality and Price Balance category and an excellence award in the Customer Service Satisfaction category at the SUUMO AWARD (2023 Tokyo Metropolitan area)* customer satisfaction rankings as selected by new condominium buyers. The Company has won awards in both categories for two consecutive years. This can be seen as evidence that the Company's track record of supplying over 20,000 units and having provided higher quality home building and services are winning the trust of customers.

* Rankings for various aspects of satisfaction such as quality, price, and initiatives of condominium developers and sublot condominium sellers compiled by Recruit Co., Ltd. based on the views of new condominium buyers in the Tokyo metropolitan area.

(2) Focuses on good locations and information capabilities

It goes without saying that the most important element in the evaluation of the asset value of rental housing is a good location. Therefore, whether a company is able to purchase land in good locations will greatly influence its competitiveness. On the other hand, there is a tendency for location information to gather in companies with a track record of results and financial strength, so there is an industry structure in which the strong become even stronger. In the case of the Company, it has industry-leading sales results, strong brand power, and a stable financial base. It also has a competitive advantage in terms of information capabilities, and it is considered that this is producing a virtuous circle, as it further improves its sales results (it has a record of providing a cumulative total of more than 20,000 units up until now) and brand power, which in turn increases its information capabilities. The Company specializes in areas in which the need for housing is high, particularly in central Tokyo, Yokohama, and Kawasaki. In addition, it provides housing in carefully selected locations; for example, more than 96.0% of its properties are within 10 minutes of their nearest station.

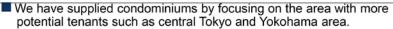


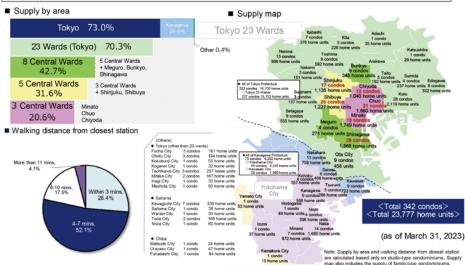
4-Sept.-2023

https://www.fjnext-hd.co.jp/en/

Characteristics of the Company

Supply area of condominiums in the Gala brand





Source: The Company's supplementary results briefing materials

(3) High-level rental management expertise and extensive after-sales support

The Company aims to retain its occupancy rates by maintaining its asset value through real estate management of properties it sold and provision of services that are useful for the residents' lives (concierge services). In addition, it offers complete after-sales support, such as reviewing asset management plans and providing consultations on selling properties, which earns it the strong trust of owners. Looking at the results for the number of managed rental units, this number has grown steadily year by year alongside the results for the supply of its own-brand properties, and by the end of FY3/23, it had increased to 18,185 units. On the other hand, the occupancy rates have trended stably at extremely high levels, 99.2%* at the end of March 2023, due to the Company's strict selection of good locations and its accumulation of management expertise.

* For your reference, the occupancy rate for J-REIT-owned properties is 97.4% (as of February 28, 2023; Source: The Investment Trusts Association, Japan), so the Company's occupancy rate is above this rate.

Trend in occupancy rate and number of managed rental units and number of managed properties



Source: The Company's supplementary results briefing materials



4-Sept.-2023 https://www.fjnext-hd.co.jp/en/

Characteristics of the Company

The Company is also partnering with other companies to provide various added-value services for safer, more comfortable residential living. In FY3/23, this was accomplished by introducing an electric vehicle charging service in August 2022 and an electricity plan called Gala Eleco Denki also in August 2022.

Examples of added-value services provided in partnership with other companies

		Partner	Service
Installation of delivery lockers for fresh goods	October 2020	Cookpad <2193>	Installation of delivery lockers at large-scale properties with a total of at least 100 units, that allows residents to have fresh goods ordered via an app delivered to the common area of their condominium property.
Installation of monitoring system with sensors for flooding and earthquakes	October 2021	Several security companies	Permanent monitoring system for heavy rain and earthquakes. The system works by sensors detecting flooding and earthquakes, notifying the security company, who rush to the scene. This enables a swift initial response, and helps prevent or reduce the impact of a natural disaster on the condominium.
Services provided using out-of- hours emergency platform	April 2022	FASTDoctor, Inc.	Provides free medical diagnosis during night time and holidays when hospital access is difficult
Installation of electric vehicle charging service	August 2022	Terra Motors Corporation	Installation of Terra Charge, an electric vehicle charging service for condominiums.
Provision of Gala Eleco Denki electricity plan	August 2022	Mitsuuroko Green Energy Co., Ltd.	Switching to the Gala Eleco Denki plan reduces the cost of electricity used in condominium common areas

Source: Prepared by FISCO from the Company's press releases

(4) Attributes of owners and residents

Most owners are general office workers and public servants, with approximately 87% in their 20s to 40s. Also, even though the locations of the properties are in the Tokyo metropolitan area, the owners live throughout the country, showing that their objective for their purchase is long-term asset management. On the other hand, the residents are often company workers in their 20s to 30s living alone, and because the properties have excellent locations, facilities, and specifications, there is strong demand for them as company housing. They are also very popular among women thanks to their high-level security and kitchen and bathroom facilities.



4-Sept.-2023 https://www.fjnext-hd.co.jp/en/

Industry environment

Investment condominiums in the Tokyo metropolitan area are trending strongly, supported by individual investment needs

1. Sales environment

The number of investment condominiums supplied in the Tokyo metropolitan area steadily grew from the second half of the 1990s to the first half of the 2000s. However, it subsequently trended downward as a succession of businesses fell into bankruptcy and withdrawal due to soaring land prices and the economic crisis triggered by the global financial crisis in 2008. But this decline bottomed out in 2010, and since then, rental demand in the Tokyo metropolitan area has been growing against the backdrop of the increase in the number of single-person households and the regression of the population to the city center*. In addition to the continuing low interest rates and concerns about the amount of future pension income, a new need has emerged for measures to respond to inheritance tax (due to the reduction in the basic exemption, etc.). In recent years, while the overall condominium industry is headed towards an adjustment phase due to a rise in property prices, robust demand for purchases from individuals has supported a strong performance. The background to this is considered to be that as an asset management method for the future, purchasing an investment condominium can be expected to provide tax benefits and an insurance function, while also offering a sense of security as a stable source of cash flow and an investment in a tangible asset when compared to other assets, such as stocks, investment trusts and bonds. In recent years, small-lot financial products starting from ¥10,000 per unit have made investing easier, creating investment opportunities for a younger generation and expanding the range of real estate investment.

* According to "Population, Demographics and Counts of Households Derived from Basic Resident Registration" released by the Ministry of Internal Affairs and Communications in August 2022, in net migration by prefecture (in-migrants from other prefecture less out-migrants to other prefectures (excluding foreigners)), the top four rankings were occupied by Tokyo and the three surrounding prefectures, so there has been no change in the fact that the Company's supply area holds the top rankings. In addition, according to the Company, in demographic projections provided by the Tokyo Metropolitan Government (Statistics Division, Bureau of General Affairs), while Japan's population is decreasing overall, Tokyo's population is expected to continue increasing until 2040, centering on single-person households, and thereafter it is expected to be flat or to decrease moderately.

2. The purchase and development environment

In terms of purchases and development, as land purchase prices and construction costs remain at high levels, it has become even more important to ascertain which sites will be profitable, and it is increasingly likely that business results will be determined by the outcomes of land purchases. The Company utilizes its creditworthiness, financial strength, and abundant information capabilities, and has consistently emphasized profitability in purchasing activities since its establishment.

3. Competitive environment

Its industry peers are mostly specialists in investment condominiums, and the industry structure is that there are many companies that are comparatively small in scale. In this situation, the Company has constantly achieved the leading sales results in the ranking of the number of investment condominium units supplied in the Tokyo metropolitan area.



4-Sept.-2023 https://www.fjnext-hd.co.jp/en/

Results trends

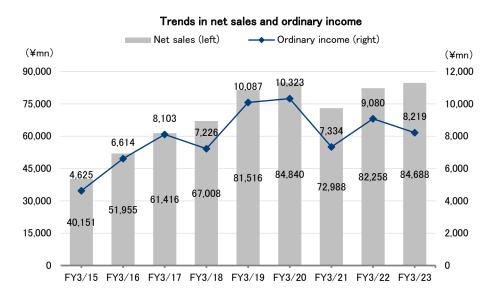
In FY3/23, revenue increased and profit declined but profit still exceeded forecasts. Asset management-type condominiums, including pre-owned condominiums, performed well. The Company is maintaining the stability of its financial foundation at a high level

1. Trends in past results

On looking back on past results, it can be said that they have trended steadily as a whole, supported by growth in rental demand and the demand for purchases of asset management-type condominiums in the Tokyo metropolitan area. The results hit bottom in FY3/09 due to the effects of the economic recession following the 2008 global financial crisis. But based on its policy of continuing to make purchases based on profitability rather than focusing only on purchasing, and steadily advancing property development, the Company was able to ride out the recession with a comparatively small decline in contrast to the real estate industry as a whole, which suffered greatly. Subsequently, its results expanded steadily alongside the economic recovery. Since FY3/16, its sales and profits have continued to increase significantly, and net sales achieved record highs for five consecutive periods until FY3/20. Sales declined temporarily in FY3/21 due to the impact of the COVID-19 pandemic, but rebounded significantly in FY3/22. This shows that even though the Company has built up a history, it is still in a growth phase.

Financially, the interest-bearing debt balance has increased alongside the growth in the results, while the equity ratio is also maintained at a high level due to the accumulation of internal reserves, and there are no concerns about the stability of its financial base.

The reasons why the Company was able to ride out the severe market environment that followed the economic crisis triggered by the 2008 global financial crisis comparatively smoothly can be said to be as follows: the high asset value of the Gala brand that prioritizes profitability based on a profit-return method, the strict selection of good locations, and the stability of its financial base.



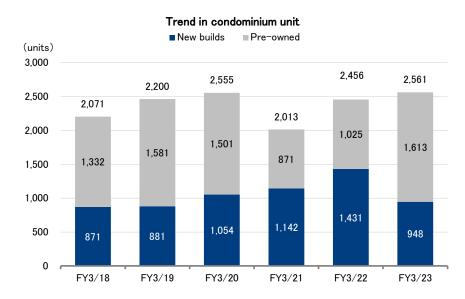
Source: Prepared by FISCO from the Company's financial results



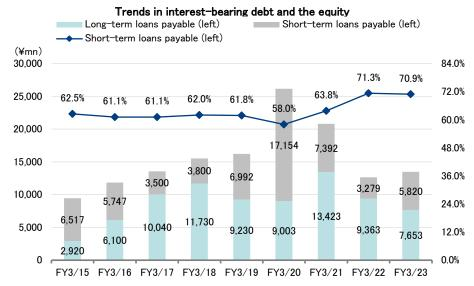
4-Sept.-2023

https://www.fjnext-hd.co.jp/en/

Results trends



Source: Prepared by FISCO from the Company's supplementary results briefing materials



Note: Short-term loans payable include long-term loans payable scheduled to be repaid within one year Source: Prepared by FISCO from the Company's financial results

2. Summary of the FY3/23 results

In the FY3/23 results, net sales improved 3.0% YoY to ¥84,688mn, operating income decreased 9.3% YoY to ¥8,250mn, ordinary income declined 9.5% YoY to ¥8,219mn, and net income attributable to shareholders of the parent company decreased 11.3% YoY to ¥5,621mn, so revenue increased and profits declined, but profits still exceeded the Company's forecasts.



4-Sept.-2023 https://www.finext-hd.co.jp/en/

Results trends

Net sales increased in the real estate development business, real estate management business and Japanese inn business. Condominium units sold in the mainstay real estate development business totaled 2,561 units (up 105 units YoY), which, including pre-owned condominium sales, was a record high. Even with the years-long COVID-19 pandemic now in decline, there has been no change in demand for asset management-type condominiums, and average sales prices were higher than the previous year for both new builds and pre-owned units. The real estate management business also steadily expanded as the Company increased its number of managed rental units. The Japanese inn business benefited from government measures to stimulate travel demand and achieved profitability for the first time in four years as both room occupancy rates and room rates exceeded the previous year. The construction business was the only segment that saw a decrease in revenue. This was caused by projects being delayed by underground obstacles and other circumstances, but it appears that orders themselves are being steadily acquired.

On the profit front, profit declined overall primarily because the gross margin decreased as the share of pre-owned condominium sales increased, but this was in line with expectations. Sales were actually strong in general and the Company worked to rein in costs, so profits came in above the Company's forecasts.

Regarding inventory assets (pipeline) that will affect results growth in the future, the balance of real estate for sale (completed condominiums)* was nearly at the same level as the end of the previous fiscal year, while the balance of real estate for sale in process (development land and condominiums being developed) increased by a large margin from the end of the previous fiscal year as a result of the Company continuing to make purchases with an emphasis on profitability despite purchase conditions being challenging. It is therefore likely that the Company will be able to maintain a high level of results for the time being.

* New condominiums completed in FY3/23 all sold out within a short period of time, but the Company has maintained inventory levels equivalent to the period-end by continuing to actively purchase pre-owned condominiums. Stable rental income (included in the real estate development business) from owned properties is expected, so real estate for sale, like fixed assets, is not simply inventory; it plays the role of a stock business as well.

Looking at the Company's financial condition, as previously stated, inventory assets increased substantially, which led total assets to increase 7.6% from the end of the previous year to ¥88,938mn. At the same time, shareholder's equity rose 7.0% to ¥63,022mn as a result of building up internal reserves, so the equity ratio was nearly flat at 70.9% (71.3% at the end of the previous fiscal year). Interest-bearing debt increased 6.6% YoY to ¥13,473mn, a slight increase from the end of the previous year when substantial reductions were made, but interest-bearing debt dependence* was 15.1% (15.3% at the end of the previous year), remaining at a low level. The current ratio, which indicates payment capabilities, was 579.8%, a high level, so there are no concerns about financial soundness. ROE, however, which shows capital efficiency, decreased to 9.2% (11.2% at the end of the previous year), in connection with the decrease in profit and increase in internal reserves.

* Calculated as interest-bearing debt/(total liabilities + net assets)



4-Sept.-2023

https://www.fjnext-hd.co.jp/en/

Results trends

Overview of FY3/23 results

Ymn)

	FY3/22		FY3/23		YoY		FY3/23		YoY	
	Results	% of sales	Results	% of sales	Change	Change (%)	Initial forecast	% of sales	Change	Change (%)
Net sales	82,258		84,688		2,430	3.0%	85,000		-312	-0.4%
Real estate development business	72,249	87.8%	74,925	88.5%	2,676	3.7%	-	-	-	-
Real estate management business	3,485	4.2%	3,652	4.3%	167	4.8%	-	-	-	-
Construction business	5,371	6.5%	4,777	5.6%	-594	-11.1%	-	-	-	-
Japanese inn business	1,095	1.3%	1,279	1.5%	183	16.8%	-	-	-	-
Cost of sales	62,518	76.0%	65,840	77.7%	3,322	5.3%	-	-	-	-
Gross profit	19,739	24.0%	18,848	22.3%	-891	-4.5%	-	-	-	-
SG&A expenses	10,644	12.9%	10,597	12.5%	-47	-0.4%	-	-	-	-
Operating income	9,095	11.1%	8,250	9.7%	-845	-9.3%	7,500	8.8%	750	10.0%
Real estate development business	7,536	10.4%	7,064	9.4%	-471	-6.3%	-	-	-	-
Real estate management business	882	25.3%	948	26.0%	65	7.5%	-	-	-	-
Construction business	646	12.0%	148	3.1%	-498	-77.1%	-	-	-	-
Japanese inn business	-20	-	47	3.7%	67	-	-	-	-	-
Adjustments	11	-	6	-	-5	-	-	-	-	-
Ordinary income	9,080	11.0%	8,219	9.7%	-861	-9.5%	7,500	8.8%	719	9.6%
Net income attributable to shareholders of parent company	6,338	7.7%	5,621	6.6%	-717	-11.3%	5,000	5.9%	621	12.4%
Condominium unit sales (unit)	2,456		2,561		105	4.3%	2,500		61	2.4%
Gala Condominium series	1,201		721		-480	-40.0%	-	-	-	-
Gala Residence series	230		227		-3	-1.3%	-	-	-	-
pre-owned condominiums	1,025		1,613		588	57.4%				
Balance of inventory assets	30,287		37,619		7,332	24.2%				
Real estate for sale	11,262		11,130		-132	-1.2%				
Real estate for sale in process	19,025		26,489		7,463	39.2%				
Total assets	82,659		88,938		6,278	7.6%				
Shareholders' equity	58,917		63,022		4,105	7.0%				
Equity ratio	71.3%		70.9%		-0.4pt					
Interest-bearing debt	12,643		13,473		830	6.6%				
ROE	11.2%		9.2%		-2.0pt	-				

Note: The Gala Residence series in FY3/22 includes 60 units owned by the Company in a project conducted via a joint business format. Source: Prepared by FISCO from the Company's financial results and supplementary results briefing materials

3. FY3/24 forecasts

For the FY3/24 results, the Company is forecasting continued higher sales but lower profits, with net sales to increase 9.8% YoY to ¥93,000mn, operating income to decrease 9.1% YoY to ¥7,500mn, ordinary income to decrease 8.8% YoY to ¥7,500mn, and net income attributable to shareholders of the parent company to decrease 11.0% YoY to ¥5,000mn.

Net sales are expected to be generally strong in all business segments. The number of units sold in the mainstay real estate development business is expected to be 2,500 units, the same as the previous year, and an increase in the number of family-type condominium units sold is expected to help boost revenue. In the construction business, which recorded lower sales the previous year, the Company is projecting an increase in the number of projects completed against the backdrop of a favorable order environment.

The Company, however, is forecasting a second consecutive year of lower profits because it expects the operating margin to drop to 8.1% (9.7% the previous year) as a result of projected increases in raw material prices in each segment and a higher sales ratio for pre-owned condominiums in the real estate development business.



4-Sept.-2023 https://www.fjnext-hd.co.jp/en/

Results trends

Forecast for FY3/24

(¥mn)

	FY3/23		FY	3/24	YoY		
	Results	% of sales	Forecast	% of sales	Change	Change (%)	
Net sales	84,688		93,000		8,312	9.8%	
Operating income	8,250	9.7%	7,500	8.1%	-750	-9.1%	
Ordinary income	8,219	9.7%	7,500	8.1%	-719	-8.8%	
Net income attributable to shareholders of parent company	5,621	6.6%	5,000	5.4%	-621	-11.0%	

Source: Prepared by FISCO from the Company's financial results and supplementary results briefing materials

At FISCO, we think that it will be necessary to monitor the uncertain economic outlook, including rising prices for raw materials, but that the Company's forecasts are fully achievable. This is because rental demand is solid in the Tokyo metropolitan area, purchase demand, including pre-owned condominiums is solidly rooted as an external factor, the Company has secured an adequate pipeline, the number of units sold of family-type condominiums is expected to increase, growth can also be expected in the construction business underpinned by a solid backlog of orders, and, in terms of profits as well, negative factors have been factored in conservatively as in the previous year. We also continue to focus on the pipeline for results growth in FY3/24 and onward.

Main topics

Business alliance with Prudential Group subsidiary for developing new sales channels

On April 13, 2023, the Company announced it had entered a business alliance with Sonamira Co., Ltd., a new company in the Prudential Group. Sonamira was established by the Prudential Group in August 2022 to better align itself with the rapid changes taking place in the structure of Japanese society and the diversifying lifestyles of its customers. Along with providing life insurance and other insurance products, its business involves referring services offered by partner companies in various sectors in order to meet diverse life needs, including money and health. The business alliance is aimed at mutual customer referrals based on customer needs that are uncovered through life design services such as seminars and individual consultations. With respect to Sonamira's owned media as well, there are strong affinities between the services provided by both companies, so they plan to cooperate in producing content related to savings and asset formation and provide useful information for the future. For the Company, the alliance will help strengthen its services for existing customers (owners of asset management-type condominiums, etc.), and, as a new sales channel, will provide advantages for customer acquisition and increasing recognition and also with respect to communicating the appeal of asset management-type condominiums themselves.



4-Sept.-2023 https://www.fjnext-hd.co.jp/en/

Growth strategy

A top niche strategy that connects overall market expansion with Company growth. Seeks to create new investment opportunities through content marketing and online seminars, as well as crowdfunding

The Company's growth strategy would seem to be to further improve management efficiency and its competitive advantages by specializing in asset management-type condominiums in the Tokyo metropolitan area (particularly in the city center), and also a top niche strategy that connects overall market expansion with its own growth. Looking at this from the opposite direction, we can see there is a growth bottleneck (constraint), in which growth is determined by market trends. Therefore, a key point for the Company, which leads its industry, would seem to be how it will promote the sound development of the asset management-type condominium market.

Through partnerships with other companies, it is creating a database of prospective customers who have expressed an interest in its products (potential owners) and it is focusing its efforts into expanding the market base from a long-term perspective by aiming to increase awareness and understanding of asset management-type condominiums through various measures, such as content marketing (Gala Navi)*1 that regularly provides potential customers with information by email and other means. In April 2016, it newly established its own seminar room, and every month it holds seminars on themes in accordance with the various needs of customers, from beginner investors through to owners by such means as seminars and individual consultation sessions. There are also high expectations for the results of other activities, in which the Company promotes tie-up seminars (FJ College)*2 with specialists in companies offering services for asset management (including online seminars). On May 10, 2022, the Company commenced crowdfunding*3. The No. 1 Fund GALA FUNDING#1 (Shirokane Takanawa)*4 reached its full target amount within five minutes of opening for applications, demonstrating a high level of interest. Since then to the present, it has created the ninth fund, including those planned for management, and this has drawn interest in future developments as a method for creating new opportunities for investment in asset management-type condominiums.

- *1 The Company distributes content on asset management-type condominiums and a wide range of themes such as information on life plans, money, etc. (regularly providing content exclusively for members on the website and via the e-mail magazine), and it has more than 280,000 members and continues to grow.
- *2 The Company says it has had more than 4,000 visitors (including from online seminars). Many of these visitors were young investors aiming to form assets for the future.
- *3 A service that raises funds from multiple investors through the Internet, and conducts real estate investment using such funds
- *4 The terms at the time of accepting applications were set at ¥10,000 per investment unit, with an expected distribution rate of 5.0% after a six-month utilization period.

In addition, while focusing on asset management-type condominiums, the Company is aiming to further expand the scope of its business and acquire earning opportunities, while its policy for its family-type condominium business is to steadily accumulate a track record of results.



4-Sept.-2023 https://www.finext-hd.co.ip/en/

Growth strategy

Though the pandemic is on the decline, FISCO thinks it will be necessary to monitor the external environment from various angles, including the sharp increases in land purchase prices and construction costs and trends in prices and interest rates. However, the demand from residents and owners for asset management-type condominiums in the Tokyo metropolitan area is strong and there remains sufficient room for growth in the future. It is also because the Company is deploying a comparatively robust business model (such as a conservative purchasing policy and financial strength, and a focus on high-quality rental housing) and a stock business (for example, rental management operations and asset management operations, including for the properties of other companies). The Company is increasing its presence in the condominium developer industry and the stock market, and achieving net sales of ¥100bn looks to be the long-term milestone for the time being for raising itself to the next level. This, too, is starting to come into view.

Even during the COVID-19 pandemic, which lasted several years, real estate for rent has been stable as a whole, which has confirmed that demand for asset management-type condominiums is firmly rooted. Because of the sense of uncertainty that prevails about economic conditions in the future, at FISCO, we think it will be important for the Company to continue with activities that link its own growth to the development of the market as a whole through conducting sales with an eye to the future, such as utilizing content marketing (a membership base of around 280,000 people), crowdfunding efforts, and development of new sales channels through business alliances similar to the one discussed above.

Initiatives for CSR and information security

Actively practicing CSR as the leading company

As the leading company representing its industry, the Company is actively conducting corporate social responsibility (CSR) activities and environmental measures. Specifically, it is adopting various environmentally friendly equipment, including LED lighting, environmentally friendly plywood (for example, sustainable timber supplied from forests with permission for afforestation from the government of the producing country), interior materials with low formaldehyde specifications to address sick building syndrome, air conditioners that are compliant with energy-saving standards (installed as standard), and water-saving toilets. It is also advancing the greening of the roofs of its condominiums as part of its measures to respond to the heat island effect.

Moreover, the Company is participating in the "Fun to Share" activities to prevent global warming that are being promoted by the Ministry of the Environment, and it is conducting various in-Company eco-activities, including implementing Cool Biz and Warm Biz, converting office lighting to LED, effectively using vinyl umbrellas (sharing umbrellas that are not being used within the Company), establishing an in-Company library (recycling of unwanted books and magazines), and gradually switching to LIMEX, a new alternative to paper with a low environmental impact, for business cards, company pamphlets and the like. In addition, it supports the environmental conservation activities being conducted in Akagi Nature Park (Shibukawa City, Gunma Prefecture), and is planting trees in developing countries (in Africa and Asia) through Green Site License. In April 2022, it participated in the initiatives of BRING UNIFORM*.

^{*} Promotes the recycling of work uniforms worn by the Company's condominium management work staff to reduce CO₂ emissions.



4-Sept.-2023

https://www.fjnext-hd.co.jp/en/

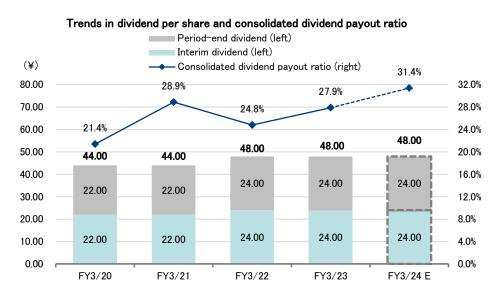
Initiatives for CSR and information security

The Company is implementing measures to strengthen information security, including the management of personal information, which is its greatest corporate social responsibility. In November 2006, it acquired ISO/IEC 27001 certification, which is the international standard for information security management systems. In addition, it is working to build a strict management system by implementing the PDCA cycle.

Shareholder returns and share price valuation

Plans FY3/24 dividend of ¥48 per share, unchanged YoY

The Company's basic policy for shareholder return is to "stably and continuously pay dividends according to profits after comprehensively considering various factors, including internal reserves for active business development and maintaining a financial balance." In FY3/23, the Company paid the dividend of ¥48 per share, unchanged YoY (interim ¥24, period-end ¥24, dividend payout ratio of 27.9%). The Company also plans to pay a dividend of ¥48 per share (interim ¥24, period-end ¥24, dividend payout ratio of 31.4%) in FY3/24. Going forward, we can expect continuous dividends alongside the Company's profit growth, based on the relative stability of its business and its high level of profits.



Source: Prepared by FISCO from the Company's financial results

Also, as a measure for individual shareholders and to promote greater understanding of its Group's businesses, the Company has introduced a shareholder benefits program. Benefits include shareholders with over 1,000 shares receiving vouchers that can be used at four hot spring Japanese inns managed by the Group, while shareholders who have held shares for at least three years will also be able to select an item from a department store gift catalog with a value of ¥5,000.



4-Sept.-2023

https://www.fjnext-hd.co.jp/en/

Shareholder returns and share price valuation

Looking at how the share price has trended over the past few years, on March 23, 2021, it temporarily reached its highest price since listing of ¥1,325, as the Company has been highly evaluated for its strong results even during the COVID-19 pandemic. But subsequently, it declined gradually, and has been trending unchanged at a level slightly above ¥1,000. The current share price (closing price on July 18, 2023: ¥1,025) is firming up with PER (forecast) of 6.70 times and PBR (actual) at 0.53 times, while the dividend yield (forecast) has reached 4.68%. It is not possible to conduct a simple comparative analysis, as there are no similar listed companies with the same growth model. But starting with the fact that average PER (forecast) of the TSE Prime Market is 15.32 times and average PBR (actual) is 1.31 times on the same day, also in consideration of various factors, such as the strong demand for asset management-type condominiums in the Tokyo metropolitan area, future development potential, and the Company's comparatively robust business model, there is the sense that its current share price level is clearly undervalued. Therefore, as its industry leading company, it is considered that there is plenty of room for its share price to rise with asset management-type condominiums becoming further recognized as a long-term investment product. In particular, looking ahead to the end of the COVID-19 pandemic and the new normal, the stability (asset value) of rental housing in the Tokyo metropolitan area is being re-evaluated, so it would seem necessary to pay attention to whether this will cause the Company's share price to rise. It has been selected for inclusion in the JPX-Nikkei Mid and Small Cap Index* for six consecutive years since 2017.

* A stock price index calculated by the TSE and NIKKEI Inc. This index applies the concept of the JPX-Nikkei Index 400, which is an index comprised of listed companies highly attractive for investors, to mid and small cap equities by selecting companies that focus on capital efficiency and investor-oriented management, and its goal is to foster greater awareness to a wider range of companies. It is comprised of 200 stocks selected from the common stocks on the TSE Prime Market, Standard Market and Growth Market.



Disclaimer

FISCO Ltd. ("FISCO") offer stock price and index information for use under the approval of the Tokyo Stock Exchange, the Osaka Stock Exchange and Nikkei Inc.

This report is provided solely for the purpose of offering information, and is not a solicitation of investment nor any other act or action.

FISCO prepared and published this report based on information which it considered reliable; however, FISCO does not warrant the accuracy, completeness, fitness nor reliability of the contents of this report or the said information.

The issuers' securities, currencies, commodities, securities and other financial instruments mentioned in this report may increase or decrease in value or lose their value due to influence from corporate activities, economic policies, world affairs and other factors. This report does not make any promises regarding any future outcomes. If you use this report or any information mentioned herein, regardless of the purpose therefor, such use shall be made based on your judgment and responsibility, and FISCO shall not be liable for any damage incurred by you as a result of such use, irrespective of the reason.

This report has been prepared at the request of the company subject hereto based on the provision of information by such company through telephone interviews and the like. However, the hypotheses, conclusions and all other contents contained herein are based on analysis by FISCO. The contents of this report are as of the time of the preparation hereof, and are subject to change without notice. FISCO is not obligated to update this report.

The intellectual property rights, including the copyrights to the main text hereof, the data and the like, belong to FISCO, and any revision, reprocessing, reproduction, transmission, distribution or the like of this report and any duplicate hereof without the permission of FISCO is strictly prohibited.

FISCO and its affiliated companies, as well as the directors, officers and employees thereof, may currently or in the future trade or hold the financial instruments or the securities of issuers that are mentioned in this report.

Please use the information in this report upon accepting the above points.

■ For inquiry, please contact: ■ FISCO Ltd.

5-13-3 Minami Aoyama, Minato-ku, Tokyo, Japan 107-0062 Phone: 03-5774-2443 (IR Consulting Business Division)

Email: support@fisco.co.jp